Author doing an unusual exercise for physical therapy after hip replacement (right); X-ray of author's hip (below)

Text by Simon Pridmore Photos by Simon Pridmore, Sofie Pridmore and Tim Rock

How does one return to diving after hip replacement surgery? Simon Pridmore speaks from experience and gives an insight into how he used scuba diving in his physical rehabilitation.





wore out the cartilage around my right hip joint. It was three or four football matches a week, from my early teens up to about the age of 40. The pain arrived about 20 years after my

ing, but it made it uncomfortable. I adapted my finning technique to favour my "good" leg, I made sure I did not have to walk with a tank on my back for longer than was necesclimbing boat ladders.


Towards the end of the downtime bestowed on us all recently by the pandemic, I decided to talk to a surgeon about having a hip

hesitating over it for a while, but during Covid, hikes in Hong Kong's hills had replaced diving as my regular form of exercise, and it would take a good three days after a hike before

63 X-RAY MAG: 122: 2023

**SCIENCE & ECOLOGY** 

PHOTO & VIDEO



I stopped hobbling. This could not continue. Something had to be done. So, I sought the advice of Jason Brockwell, Hong Kong's top hip surgeon and a keen diver himself.

He told me not to wait and that I should have had the operation several yesterdays before. He also introduced me to Yvonne, a marine biologist who had had the operation a year earlier. She was very positive and described the operation as a "new lease of life."

By chance, around the same time, I also bumped into Steve, a Hong Kong course director I used to work with, whom I had not seen for 30 years. We went for a coffee in the Landmark Starbucks and, as he sat down opposite me, I noticed that he flexed his right leg out and back again. I joked that it looked like he was doing a hip exercise—I had been checking out YouTube videos—and he told me that was exactly what he was doing. He had had his

hip replaced three months before.

In his case, it really was scuba diving that robbed him of his hip cartilage. He is not tall enough to hang tanks off the end of his arms as he moves them around, so he would always lean to one side, hitching his hip up, as he walked them from one place to another. Forty years of doing that had left him in arthritic agony.

Steve also advised me to delay no more, so in July 2022, I had the operation. When I signed up, I asked the surgeon if he thought I would be OK to dive three months later, as we were running a dive liveaboard charter in October in Papua New Guinea's Bismarck Sea. He was optimistic and told me that he and Sophie Raine, a physiotherapist on his team, would prepare me as well as they could.

#### After surgery

After the operation, on Jason's direction, I spent six weeks doing as little as

possible to give the muscles and tendons that had been cut and resewn time to reconnect, and Sophie just gave me some gentle daily drills to prevent blood clots from forming and to get the new hip joint moving a little.

Then, I had an X-ray to make sure all was well and started exercising in earnest. Sophie recommended focusing on hip mobility rather than strength, as my primary aim was to get ready for diving, rather than running or jumping. That would come later. But, of course, the more I walked, the stronger I became, and, over the following six weeks, I could do long walks on flat ground comfortably.

I was assigned some pool work too and the first time I tried using a strong frog kick, I found that as I extended my right leg as far as it would go, I would get a sharp pain close to the hip joint. It turned out that this was all down to a tight gluteus medius, and a sports massage took care of the problem.

## A New Dive Book from Simon Pridmore

Technically Speaking

ks on Technical Divino

Volume 1 Genesis and Exodus

Simon Pridmore

"Simon Pridmore's new book, 'Technically Speaking' is an outstanding tour de force from one of modern diving's most accomplished practitioners and best-selling authors."

 David Strike, Oztek & Tekdive Convenor

"Simon has completed a complex task with consummate skill and has accurately unravelled the when's, the who's and some of the why's, much of which would have been unjustifiably lost in the mists of time if not for this work."

 Kevin Gurr, Technical Diving Inventor & Innovator

"It will take some doing to better this account of tech's first steps...

as no matter how much you know or think you know; you will still find many obscure historical gems..."

Kevin Denlay, EarlyAdopter & Wreck Finder

Technically Speaking is the latest book from best-selling Scuba series author Simon Pridmore. It is a selection of themed talks telling the early history of technical diving—where it came from, how it developed, how it expanded across

the world, who the important movers were and how, in the decade from 1989 to 1999, the efforts of a few determined people changed scuba diving forever.

These ten years saw the greatest shake-up the sport has ever seen but technical diving's road to universal acceptance was anything but smooth, many obstacles had to be overcome and there were times when even viewed in retrospect, it seemed that its advocates might fail in their mission. Ultimately, success came down to per-

severance, people power, good timing and more than a little luck.

Available in hardback, paperback and ebook at **Amazon Worldwide**, **Apple**, **Kobo**, and Tolino. See **SimonPridmore.com** 

By the time we left for the trip, I was able to carry 15kgs of scuba gear on my back down the hill to the ferry pier. Twenty-four hours—comprising one ferry and one bus trip, two flights and a long and very bouncy ride in the back of a van—later, we arrived. My hip felt fine, despite long periods of sitting still and getting jolted around on the last leg of the journey.

But how would the diving go?

#### Diving

On the first couple of days, the dives were gentle, comprising an hour or so of relaxing reef exploration, almost completely current-free. Entry was via a giant stride from the back of the main boat and exit from the water was via a heavy-duty six-step ladder, followed by five shallow steps from the dive platform to the gearing-up benches.

I toyed with the idea of asking the crew to help me remove my equipment in the water, so I could climb the ladder unburdened, but my ego intruded, and I decided instead to climb the ladder left leg first, bringing my right leg up to join it on each step before moving up to the next. There were handholds all the way up, so I could also use these for support. This meant I was not placing all my body

To the

64 X-RAY MAG: 122: 2023 EDITORIAL FEATURES TRAVEL NEWS WRECKS EQUIPMENT BOOKS SCIENCE & ECOLOGY TECH EDUCATION PROFILES PHOTO & VIDEO PORTFOLIO

# opinion

After physical therapy and training, the author was able to load up with gear and head down a steep slope to the ferry (below); Boat traffic in the Bismarck Sea (right)



weight—plus a 12-litre aluminium scuba cylinder and 3kgs of lead—on my right leg at any point in the climb. The strategy worked well. I felt no discomfort at all.

In the beginning, I swam with a limited frog kick, then increased my range of movement bit by bit. I sensed a little pressure occasionally during this process, but nothing that

was frog-kicking normally, so I started experimenting with other fin kicks—flutter, modified flutter, cave frog, helicopter turns, cave helicopter turns—everything I could think of. I found nothing I could not do and—even better news—after the dive, I had no muscles complaining about what I had put them through—not even my gluteus medius.

#### **Challenging current**

On the morning of day three, I found myself jogging up the internal stairs from the cabins to the dining room for breakfast. It was only when I reached the top that I realised I had not jogged up a staircase for five years!

Later that day, my buddy and I did a giant stride off the stern into a ripping current and grabbed onto the tagline. The place we needed to be was on a reef point, in front of the boat. We had two choices. We could either drop to the seabed and pull and glide our way forward, using the contours to give us shelter from the current; or we could fin along the tagline just under the surface to the bow, then follow the mooring line, hand-over-hand to the seabed.

The problem with option one was that the reef top was very rich, with fragile corals overlaying each other and very few bare patches of rock or sand to pull and glide across. There was a risk that staying low to get shelter from the current might bring our fins into occasional contact with the corals. This I wanted to avoid.

So, it had to be option two. Before the hip operation, even with my bad hip, the swim against the current along the tagline would not have presented any problem. Now, I knew it would be the most significant test of my strength and endurance so far. I signalled to my buddy. She agreed and we set off.

#### **Getting there**

It was slow going at first, but I switched fin strokes from time to time and made

# **NEW 4 in 1!**

Simon Pridmore has released a new single-volume e-book, bringing together four books in his bestselling Scuba series:


- Scuba Fundamental Start Diving the Right Way
- Scuba Confidential An Insider's Guide to Becoming a Better Diver
- Scuba Exceptional Become the Best Diver You Can Be, and
- Scuba Professional Insights into Sport Diver Training & Operations

As Simon puts it, this is "a remastering and repackaging of the original albums rather than a greatest hits." Nothing is missing. Scuba Compendium gives e-book readers the advantage of being able to access all the knowledge contained in the four books in one place, making this a unique and easily searchable work of reference for divers at every level.

Simon has always promoted the idea of safer diving through the acquisition of knowledge, which is why he has chosen to release this highly accessible version. If you have read his work before, you will know that he provides divers with extremely useful advice and information, much

constant progress. Arriving at the mooring line, we descended fast. I was anticipating what we would find when we eventually arrived at the sweet spot where the point jutted farthest out into the blue. There would be schools of predatory fish such as black snapper, bluefin trevally and mackerel chasing and feeding on large schools of small fry or just hanging in the "wind," facing the flow.

It was just a matter of getting there. From the mooring point, we headed



of it unavailable elsewhere; his points often illustrated by real life experiences and cautionary tales. He examines familiar issues from new angles, looks at the wider picture and borrows techniques and procedures from other areas of human activity.


E-book File Size: 5298 KB
Published by Sandsmedia
Sold by: **Amazon**, **Kobo**, Tolino & others
ASIN: B09DBGHJSC

### simonpridmore.com

out along and down the wall. There were rocky handholds that I could use to pull myself along to take the strain off my legs a little, but there were still sections where I had to kick hard for a few seconds to bridge the gap. Finally, we made it and found a chunk of bare rock to cling onto as we watched the excitement going on all around us.

The ocean from the surface to the deep blue depths was suffused with life. Fusiliers raced up and down the

X-RAY MAG: 122: 2023 EDITORIAL FEATURES TRAVEL NEWS WRECKS EQUIPMENT BOOKS SCIENCE & ECOLOGY TECH EDUCATION PROFILES PHOTO & VIDEO PORTFOLIO



wall like in a chariot race in a Roman circus; predators were carrying out their usual lightning raids on the confused conglomerations of "little-'uns," which were dodging and diving in unison to avoid becoming a mid-morning snack, and occasional passers-by, such as M□ori wrasse, dogtooth tuna

and oriental sweetlips, were coming in to join the fray.

That evening, I ached, but only in both quadriceps. However, the following morning, my right hip felt tight, and I spent the first dive (just after dawn) flexing and stretching my hip and butt muscles. The tightness continued all day,

Author taking a giant stride, leading with his new hip (left); Video screenshot of author doing hip exercises underwater (below)

so I took some Panadol and continued practising extensions and flexes. At the end of the last dive that day, I tried coming up the ladder normally and found I had the strength to do it. Neither my hip nor my muscles raised any objection.

#### Wave action

Two days later, we dived down onto a deep pinnacle to watch a school of barracuda circlina around in the blue. It was calm when we set out, but by the time we surfaced, the weather had changed, a storm was coming in and the sea was getting rough. Exit from the ocean needed to be as usual via the boat ladder, which was slamming up and down as big waves struck the stern.

At first sight, in conditions like these, it seems impossible that you will be able to exit safely. But the ocean has a rhythm and there are moments between waves when the ladder is stable, and you can get onto it. You then grip it tightly, so that when the next wave comes, you will not be torn off and chucked back into the churning spume behind the boat. Then, you can use the next period of calm to scoot up the ladder and onto the dive deck. If you are lucky and nimble—you get there, grab on, and climb up in one continuous movement.

Timing and speed are required. There is no dawdling allowed. You wait patiently just out of range of the ladder as it does its rising-up-and-crashingdown thing, wait for an oppor-

pillar on the ladder with both hands, swuna my fins onto the bottom rung and shot up the steps like a rat scrabbling up a drainpipe, avoiding the trailing

Home safe.

tunity, make your decision,

and ao for it. Good dive boat

ladders are designed so you

can climb up them with fins

see a pesky loose length of

a potential trip wire. I meas-

have enough time when the

moment arrived to get on, get

up and get gone in one push.

and so on. Speed, as they say,

But I would have to climb up

normally—left foot on one

rung, right foot on the next

would be of the essence.

So that was what I did. I

waited for a patch of calm,

glanced behind me, saw that

there was no major swell bear-

ing down and finned hard for

and thought that I would

ured the gap between waves

on. This one was a good dive

boat ladder—although I could

line halfway up that looked like

My buddy arrived on board via a similar route shortly afterwards and saw me standing waiting for her with a big smile on my face.

"I saw that," she said. "Nothing wrong with your hip now."

The healing power of scuba divina! I felt like cheering out loud.

Simon Pridmore is the author of the international bestsell-

ers Scuba Fundamental: Start Diving the Right Way, Scuba Confidential: An Insider's Guide to Becoming a Better Diver, Scuba Exceptional: Become the Best Diver You Can Be, and Scuba Professional: Insights into Sport Diver Training & Operations, which are now available in a compendium. He is also the co-author of the Diving & Snorkeling Guide to Bali and the Divina & Snorkeling Guide to Raja Ampat & Northeast Indonesia. His recent published books include The Diver Who Fell From The Sky, Dive into Taiwan, Scuba Physiological: Think You Know All About Scuba Medicine? Think Again! and the Dining with Divers series of cookbooks. For more information, please see his website at: SimonPridmore.com.

**Hip Therapy** 

line and arriving on deck just in time to get a good grip on the railing before the next wave hit.





66 X-RAY MAG: 122: 2023 EDITORIAL FEATURES TRAVEL WRECKS EQUIPMENT **SCIENCE & ECOLOGY EDUCATION PROFILES** PHOTO & VIDEO **PORTFOLIO**